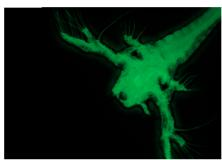
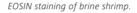


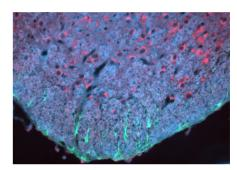
ZEISS Axiocam 305 mono

Your Fast 5 Megapixel Microscope Camera for Routine Fluorescence Applications









Antibody staining of mouse brain section.

Cell nuclei (blue), astrocytes (green), cytokeratin (red).

Axiocam 305 mono your 5 megapixel camera from ZEISS for high resolution imaging at fast speeds. State-of-the-art CMOS Global Shutter technology lets you follow and capture samples accurately. Thanks to its high dynamic range, you can acquire images with various high contrasts and intensities in a single image. A dark homogenous background helps you see even the finest structural details. And it's a really fast camera, acquiring up to 36 frames per second at full resolution.

Routine Fluorescence Documentation

Highly sensitive sensor technology and sophisticated camera engineering means your Axiocam 305 mono will deliver best quality images every time. The sensor is temperature-stabilized, resulting in reproducible quality and reduced background noise. Easy to use ZEN imaging software fully supports the robust camera performance by an intuitive user interface. Fast reaction times are assured through the high bandwidth USB 3.0 connection, which also provides the camera power.

Highlights

- 5 Megapixel CMOS chip sensor
- Fast readout with 36 full frame images per second
- Small 3.45 micron pixels
- Easy and fast USB 3.0 connection, easy to operate, plug and play
- Global shutter readout avoids CMOS rolling shutter image distortions
- Compatible with all ZEISS microscope stands with a camera port
- Fast and efficient operation with ZEN imaging software



ZEISS Axiocam 305 mono

Your Fast 5 Megapixel Microscope Camera for Routine Fluorescence Applications

Technical Data			
Sensor Model	Sony IMX 264 Exmor Pregius, CMOS		
Sensor Pixel Count	5 Megapixel: 2,464 (H) × 2,056 (V)		
Pixel Size	3.45 µm x 3.45 µm		
Sensor Size	8.5 mm x 7.1 mm; image diagonal 11.1 mm, equivalent to ² / ₃ " sensor forma		
Exposure Time	100 µs to 4 s		
Live Image	36 frames/s @ 2,464 × 2,056 pixels		
Read-out Mode	Quad-Port readout		
Digitization	8 or 12 Bit/Pixel		
Interfaces	USB 3.0 SuperSpeed (5 Gbit/s)		
Optical Interface	C-Mount (17.5 mm)		
	Recommended Camera Adapters 0.5×, 0.63×, 1.0×		
Size (W \times H \times D) / Weight	$10.8 \text{ cm} \times 5.0 \text{ cm} \times 7.8 \text{ cm} / 580 \text{ g}$		
Power Supply	Max. 4 W power consumption through USB 3.0-Bus from PC		
Full Well Capacity (typical)	10,500 e ⁻ at gain 1x		
Readout Noise (typical)	2.2 e ⁻ at gain 1x		
Cooling	Temperature stable at 25 °C for ambient temperatures between 18 °C and 30 °C		
Order Number	426560-9040-000		

Subsampling	Pixel Count (H × V)	Mode	FPS at 1 ms
1×1	2,464 × 2,056	Mono	36
2×2	1,232 × 1,028	Mono	88
1×1, ROI	2,048 × 2,048	Mono	36
1×1, ROI	1,920 × 1,080	Mono	67
1×1, ROI	1,024 × 1,024	Mono	70
1×1, ROI	512 × 512	Mono	136
1×1, ROI	256 × 256	Mono	255
1×1, ROI	128 × 128	Mono	456

